



## FEEDBACK ANALYSIS REPORT

## FEEDBACK COLLECTED FROM THE STUDENTS

On

## Curriculum, Teaching-Learning, Evaluation, Support System & Infrastructure



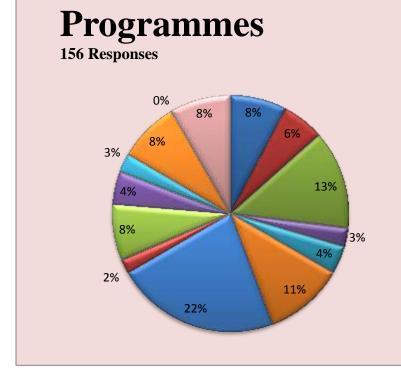
**Prepared By** 

# The Internal Quality Assurance Cell (IQAC), Seva Bharati Mahavidyalaya

# SESSION: 2018-19

### FEEDBACK ANALYSIS: STUDENTS TOTAL FEEDBACK RECEVED: 156

SI. No.	Name of the Programmes	No. of Resonances
1	B.A. Hons. in Bengali	12
2	B.A. Hons. in English	9
3	B.A. Hons. in History	21
4	B.A. Hons. in Philosophy	4
5	B.A. Hons. in Sanskrit	6
6	B.A. Hons. in Santali	17
7	B.A. General	35
8	B.Sc. Hons. in Anthropology	3
9	B.Sc. Hons. in Geography	12
10	B.Sc. Hons. in Mathematics	7
11	B.Sc. Hons. in Chemistry	4
12	B.Sc. General	13
13	B.Com. Hons. in Accountancy	0
14	B.P.Ed.	13
	Total	156

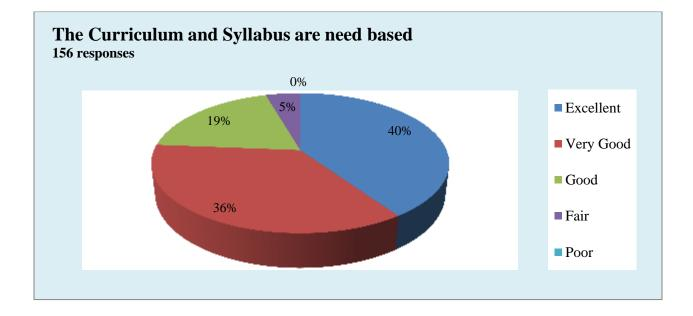


#### INDEX

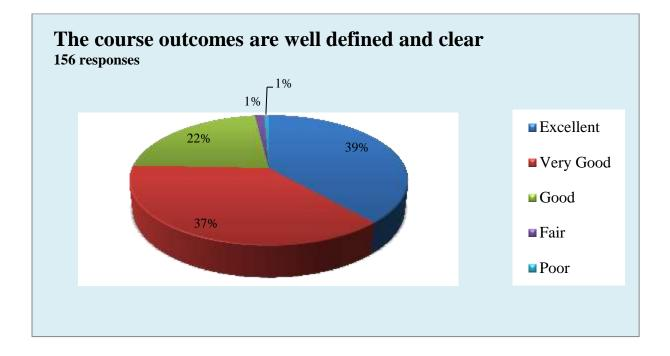
B.A. Hons. in Bengali
B.A. Hons. in English
B.A. Hons. in History
B.A. Hons. in Philosophy
B.A. Hons. in Sanskrit
B.A. Hons. in Santali
B.A. General
B.Sc. Hons. in Anthropology
B.Sc. Hons. in Geography
B.Sc. Hons. in Mathematics
B.Sc. Hons. in Chemistry

### FEEDBACK ON CURRICULUM

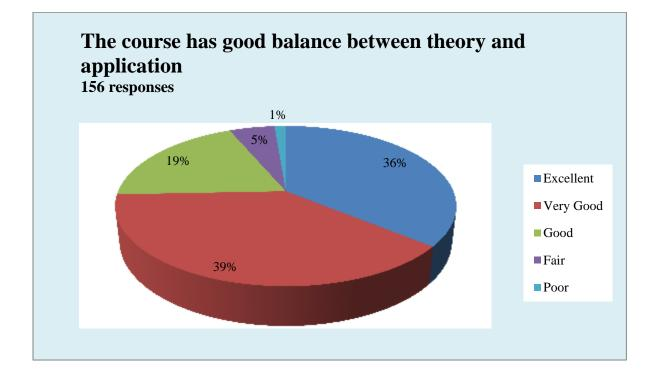
Parameter	Excellent	Very Good	Good	Fair	Poor	Total
Curriculum and Syllabus are need based	63	56	30	7	0	156
Feedback frequency in Percentage	40	36	19	5	0	100



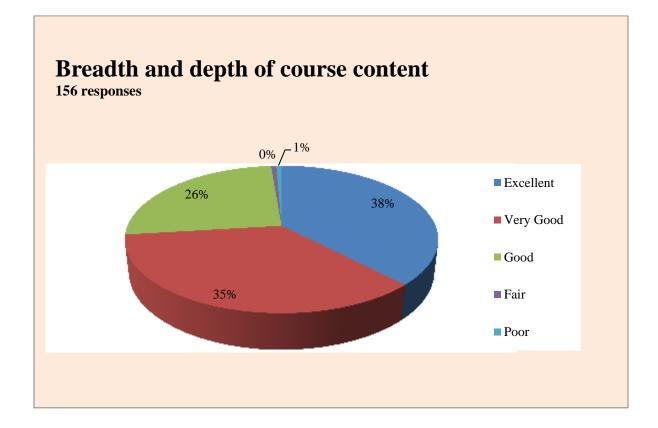
Parameter	Excellent	Very Good	Good	Fair	Poor	Total
The course outcomes are well defined and clear	60	58	35	2	1	156
Feedback frequency in Percentage	39	37	22	1	1	100



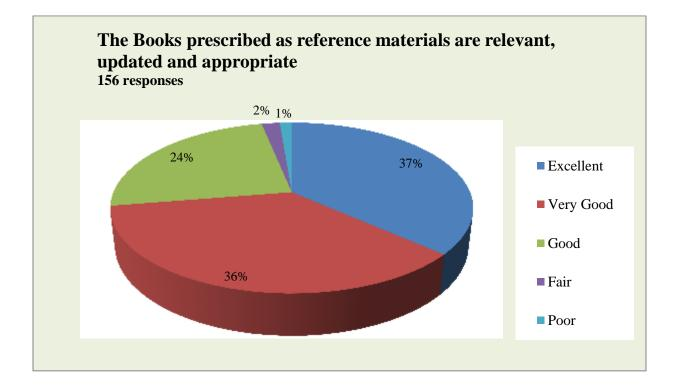
Parameter	Excellent	Very Good	Good	Fair	Poor	Total
The course has good balance between theory and application	56	60	30	8	2	156
Feedback frequency in Percentage	36	39	19	5	1	100



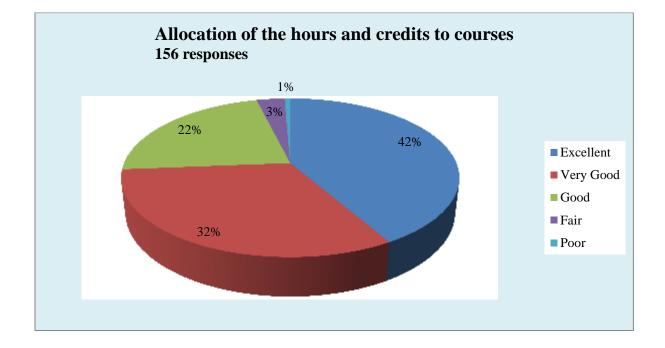
Parameter	Excellent	Very Good	Good	Fair	Poor	Total
Breadth and depth of course content	59	55	40	1	1	156
Feedback frequency in Percentage	38	35	26	1	0	100



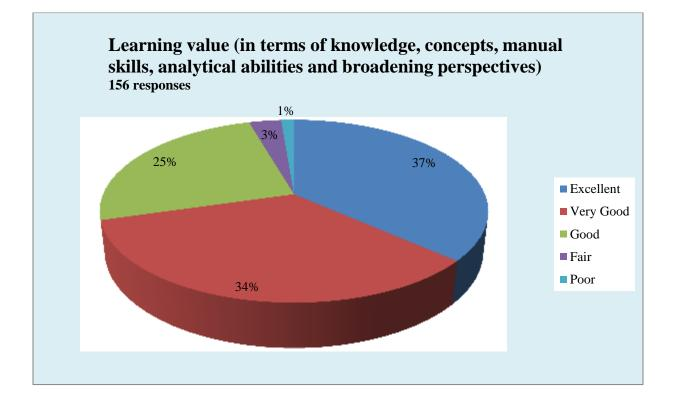
Parameter	Excellent	Very Good	Good	Fair	Poor	Total
The books prescribed as reference materials are relevant, updated and appropriate	57	56	38	3	2	156
Feedback frequency in Percentage	37	36	24	2	1	100



Parameter	Excellent	Very Good	Good	Fair	Poor	Total
Allocation of the hours and credits to courses	65	50	35	5	1	156
Feedback frequency in Percentage	42	32	22	3	1	100

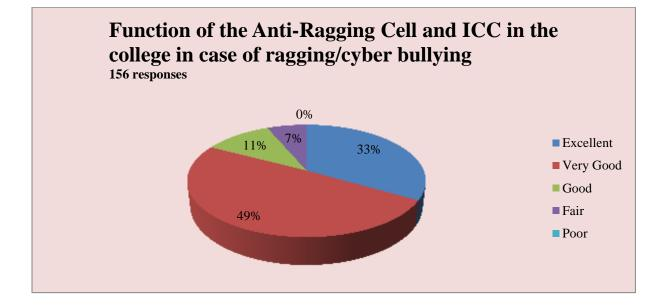


Parameter	Excellent	Very Good	Good	Fair	Poor	Total
Learning value (in terms of knowledge, concepts, manual skills, analytical abilities and broadening perspectives)	57	53	39	5	2	156
Feedback frequency in Percentage	37	34	25	3	1	100

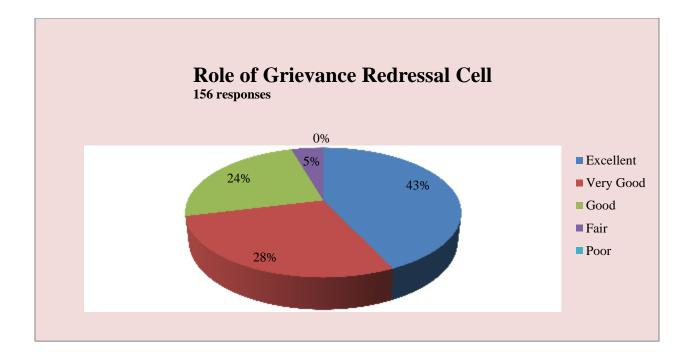


### FEEDBACK ON SUPPORT SYSTEM

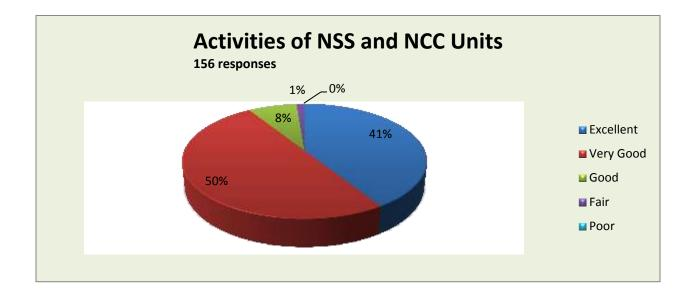
Parameter	Excellent	Very Good	Good	Fair	Poor	Total
Function of the Anti-Ragging Cell and ICC in the college in case of ragging/cyber bullying	52	77	17	10	0	156
Feedback frequency in Percentage	33	49	11	7	0	100



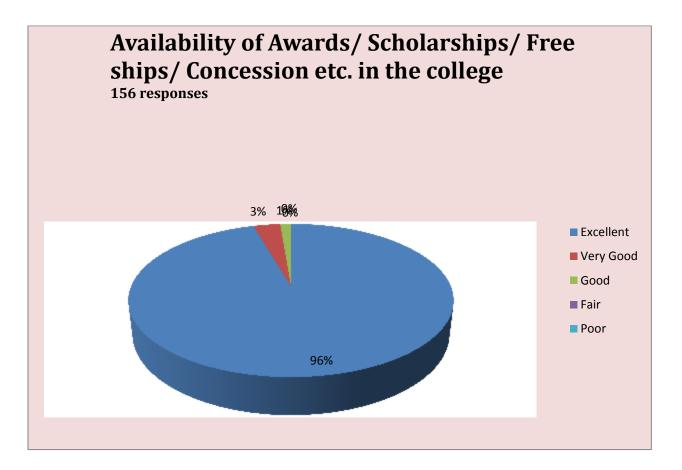
Parameter	Excellent	Very Good	Good	Fair	Poor	Total
Role of Grievance Redressal Cell	67	44	38	7	0	156
Feedback frequency in Percentage	43	28	24	5	0	100



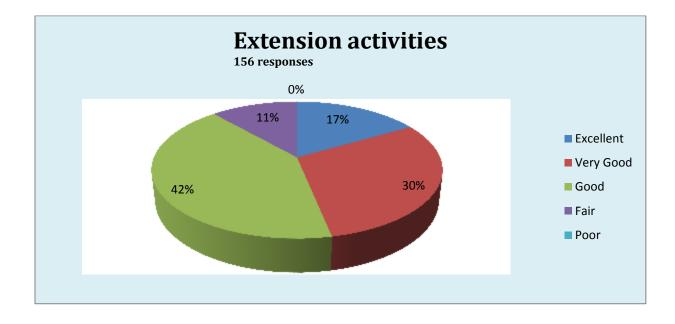
Parameter	Excellent	Very Good	Good	Fair	Poor	Total
Activities of NSS and NCC Units	64	78	12	2	0	156
Feedback frequency in Percentage	41	50	8	1	0	100



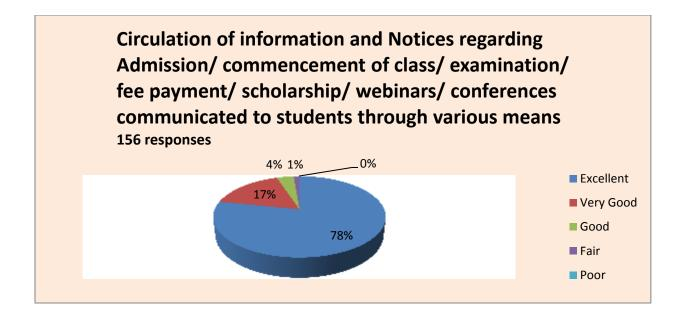
Parameter	Excellent	Very Good	Good	Fair	Poor	Total
Availability of Awards/ Scholarships/ Free ships/ Concession etc. in the college	149	5	2	0	0	156
Feedback frequency in Percentage	96	3	1	0	0	100



Parameter	Excellent	Very Good	Good	Fair	Poor	Total
Extension activities	26	47	65	18	0	156
Feedback frequency in Percentage	17	30	42	11	0	100

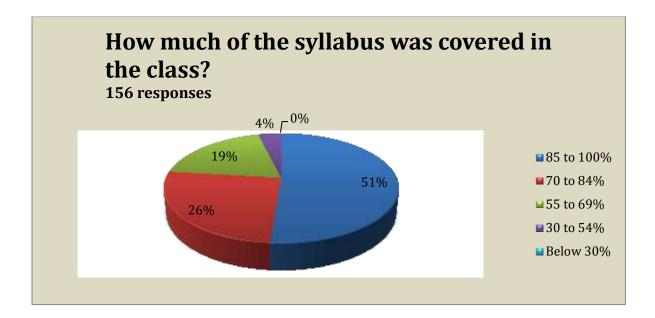


Parameter	Excellent	Very Good	Good	Fair	Poor	Total
Circulation of information and Notices regarding Admission/ commencement of class/ examination/ fee payment/ scholarship/ webinars/ conferences communicated to students through various means	122	26	6	2	0	156
Feedback frequency in Percentage	78	17	4	1	0	100

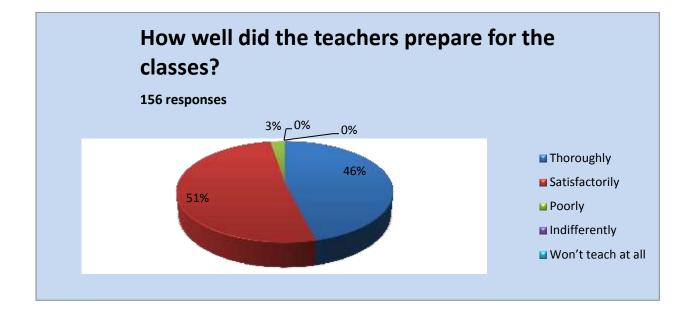


#### FEEDBACK ON TEACHING, LEARNING AND EVALUATION

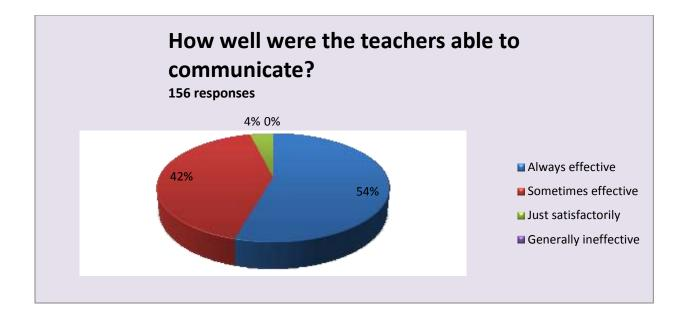
Parameter	85 to 100%	70 to 84%	55 to 69%	30 to 54%	Below 30%	Total
How much of the syllabus was covered in the class?	80	40	30	6	0	156
Feedback frequency in Percentage	51	26	19	4	0	100



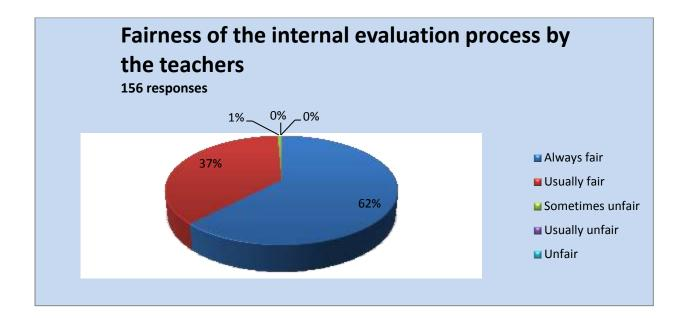
Parameter	Thorough ly	Satisfactori ly	Poorly	Indifferent ly	Won't teach at all	Total
How well did the teachers prepare for the classes?	72	80	4	0	0	156
Feedback frequency in Percentage						100



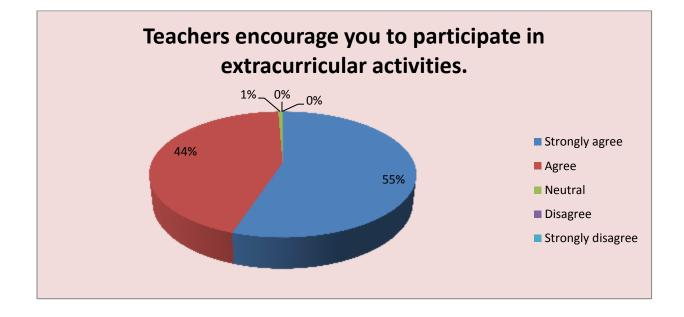
Parameter	Always effective	Sometimes effective	Just satisfactorily	Generally ineffective	Total
How well were the teachers able to communicate?	85	65	6	0	156
Feedback frequency in Percentage	54	42	4	0	100



Parameter	Always fair	Usually fair	Sometimes unfair	Usually unfair	Unfair	Total
Fairness of the internal evaluation process by the teachers.	97	58	1	0	0	156
Feedback frequency in Percentage	62	37	1	0	0	100



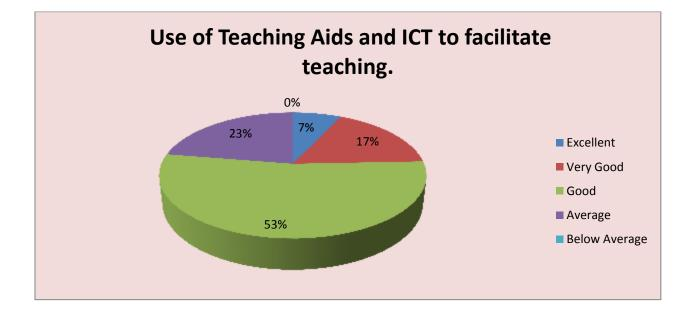
Parameter	Strongly agree	Agree	Neutral	Disagree	Strongly disagree	Total
Teachers encourage you to participate in extracurricular activities.	86	69	1	0	0	156
Feedback frequency in Percentage	55	44	1	0	0	100



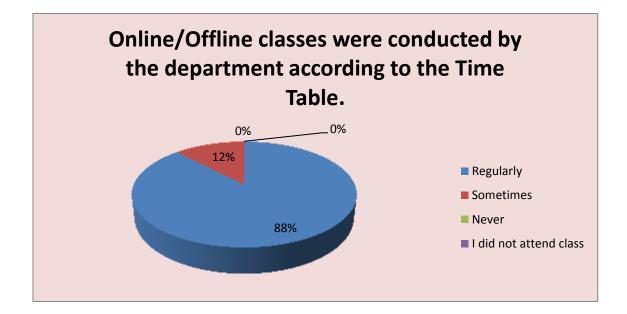
Parameter	To a great extent	Moderate	Some what	Very little	Not at all	Total
Efforts are made by the institute/teachers to inculcate soft skills, life skills and employability skills to make you ready for the world of work.	57	85	15	0	0	156
Feedback frequency in Percentage	36	54	10	0	0	100



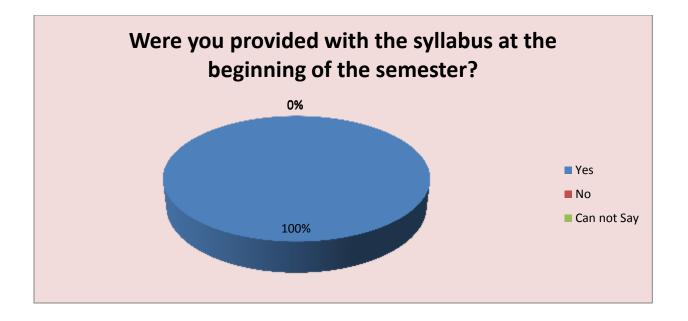
Parameter	Excellent	Very Good	Good	Average	Below Average	Total
Use of Teaching Aids and ICT to facilitate teaching.	11	27	83	35	0	156
Feedback frequency in Percentage	17	53	23	7	0	100



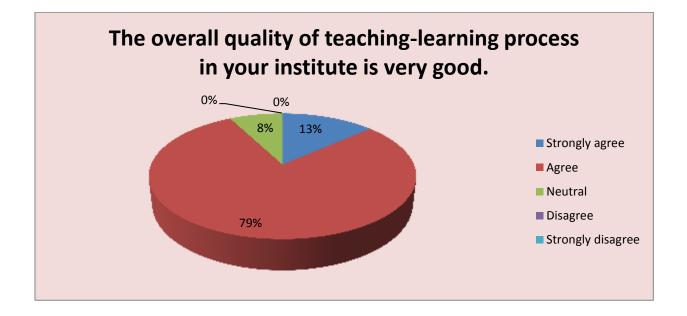
Parameter	Regularly	Sometimes	Never	I did not attend class	Total
Online/Offline classes were conducted by the department according to the Time Table.	137	19	0	0	156
Feedback frequency in Percentage	88	12	0	0	100



Parameter	Yes	No	Can not Say	Total
Were you provided with the syllabus at the beginning of the semester?	156	0	0	156
Feedback frequency in Percentage	100	0	0	100

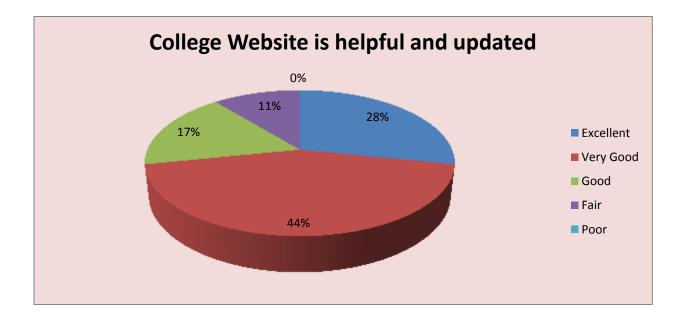


Parameter	Strongly agree	Agree	Neutra I	Disagree	Strongly disagre e	Total
The overall quality of teaching-learning process in your institute is very good.	21	123	12	0	0	156
Feedback frequency in Percentage	13	79	8	0	0	100

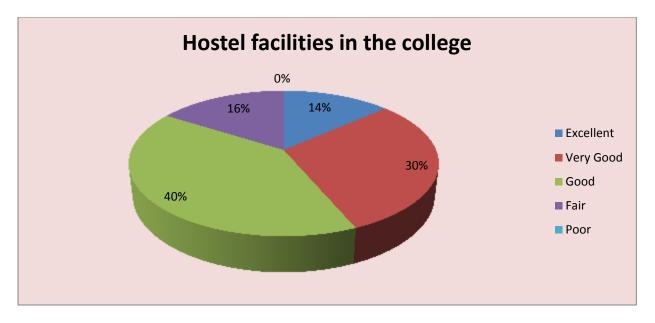


#### FEEDBACK ON INFRASTRUCTURE AND ADMINISTRATION

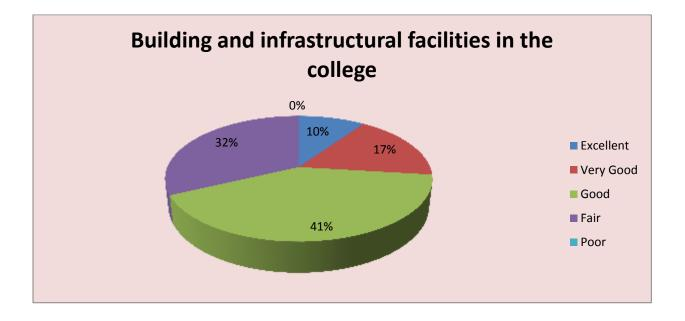
Parameter	Excellent	Very Good	Good	Fair	Poor	Total
College Website is helpful and updated	44	68	27	17	0	156
Feedback frequency in Percentage	28	44	17	11	0	100



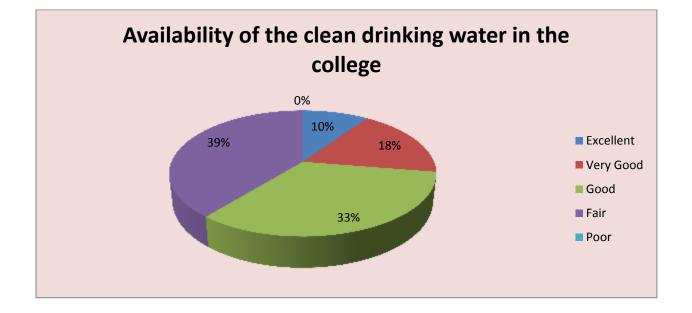
Parameter	Excellent	Very Good	Good	Fair	Poor	Total
Hostel facilities in the college	21	47	63	25	0	156
Feedback frequency in Percentage	14	30	40	16	0	100



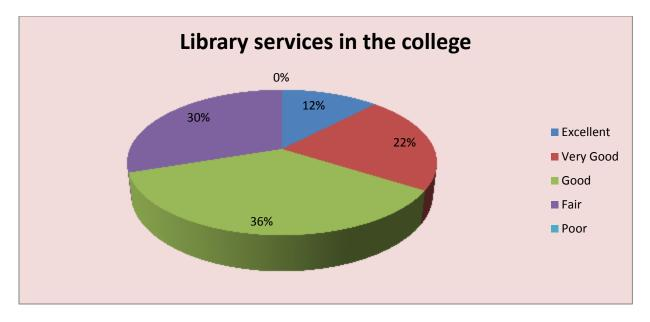
Parameter	Excellent	Very Good	Good	Fair	Poor	Total
Building and infrastructural facilities in the college	15	27	64	50	0	156
Feedback frequency in Percentage	10	17	41	32	0	100



Parameter	Excellent	Very Good	Good	Fair	Poor	Total
Availability of the clean drinking water in the college	15	28	52	61	0	156
Feedback frequency in Percentage	10	18	33	39	0	100



Parameter	Excellent	Very Good	Good	Fair	Poor	Total
Library services in the college	19	34	56	47	0	156
Feedback frequency in Percentage	12	22	36	30	0	100



Parameter	Excellent	Very Good	Good	Fair	Poor	Total
Classrooms are clean and well maintained	24	39	71	22	0	156
Feedback frequency in Percentage	15	25	46	14	0	100

